


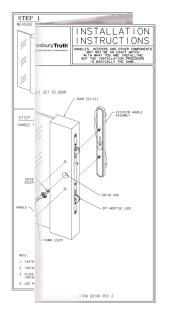
40.90.xx.100 SEMI-ACTIVE HANDLE KIT

Included in the 40.90.xx.100 Semi-Active handle kit:

- Both OX and XO handles.
- Interior escutcheon.
- Exterior escutcheon with full length gasket.
- Thumb lever assembly.
- Handle (4) mounting screws with hex wrench.
- 3 sets of door mounting screws of 1 3/4", 2 1/8", 2 1/2" lengths to fit stile thicknesses ranging from 1.25" to 2.25".
- Assembly instruction sheet.







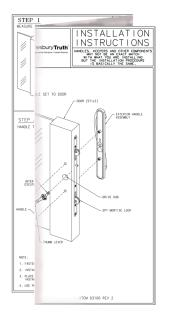
40.90.xx.101 ACTIVE HANDLE KIT (CENTERED)

Included in the 40.90.xx.101 Active handle kit:

- Both OX and XO handles.
- Interior escutcheon.
- Exterior escutcheon with full length gasket.
- Thumb lever assembly.
- Handle (4) mounting screws with hex wrench.
- 3 sets of door mounting screws of 1 3/4", 2 1/8", 2 1/2" lengths to fit stile thicknesses ranging from 1.25" to 2.25".
- KD SCH-C style 5-pin Key cylinder. (KA available separately)
- 2 keys
- Assembly instruction sheet.







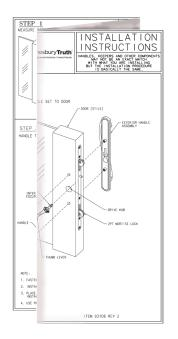
40.90.xx.102 ACTIVE HANDLE KIT (OFFSET)

Included in the 40.90.xx.102 Active handle kit:

- Both OX and XO handles.
- Interior escutcheon.
- Exterior escutcheon with full length gasket.
- Thumb lever assembly.
- Handle (4) mounting screws with hex wrench.
- 3 sets of door mounting screws of 1 3/4", 2 1/8", 2 1/2" lengths to fit stile thicknesses ranging from 1.25" to 2.25".
- KD SCH-C style 5-pin Key cylinder. (KA available separately)
- 2 keys
- Assembly instruction sheet.








40.94.xx.103 INACTIVE HANDLE KIT

Included in the 40.94.xx.103 Inactive handle kit:

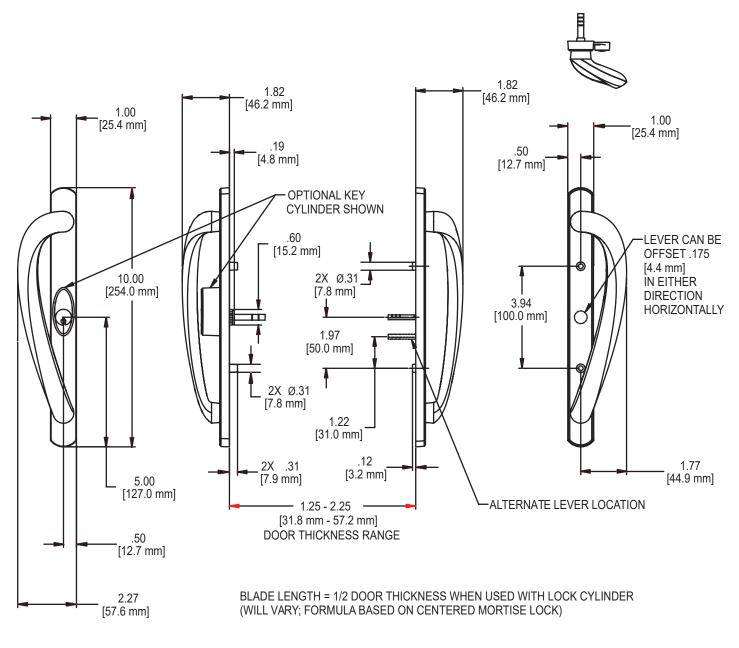
- Both OX and XO handles.
- Interior escutcheon.
- · Exterior escutcheon with full length gasket.
- 3 sets of door mounting screws of 1 3/4", 2 1/8", 2 1/2" lengths to fit stile thicknesses ranging from 1.25" to 2.25".
- Handle (4) mounting screws with hex wrench.
- Assembly instruction sheet.



Signature 40.90



SIGNATURE SERIES PATIO DOOR HANDLE 40.90



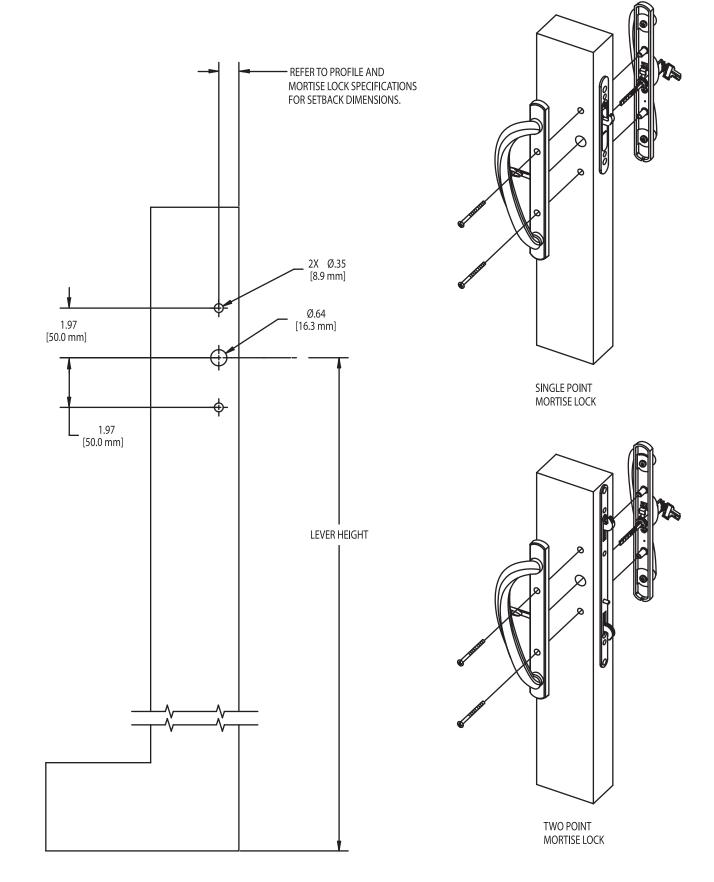
MOUNTING SCREWS:

2X #8-32 PHILLIPS OVAL HEAD MACHINE SCREWS (1.75, 2.125, AND 2.50 LENGTH SCREWS ARE PROVIDED IN THE KIT TO FIT STILE THICKNESSES RANGING FROM 1.25 TO 2.25).

Signature 40.90

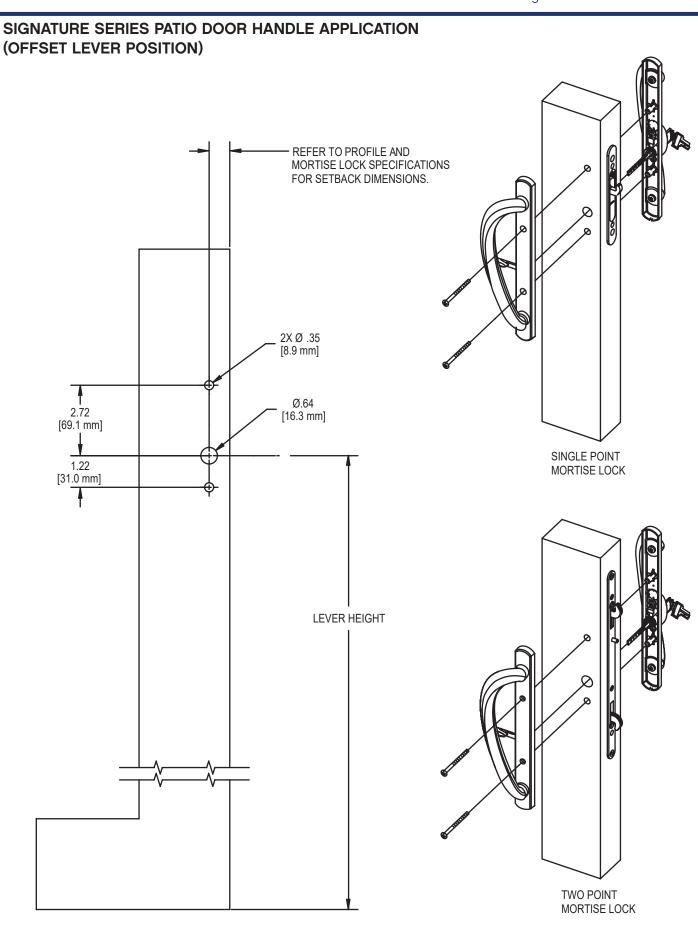


SIGNATURE SERIES PATIO DOOR HANDLE APPLICATION (CENTERED LEVER POSITION)



Signature 40.90







Compatible Locks:

The Signature Series 40.90 handle sets work with single point, 2 point, and 3 point locks. AmesburyTruth's technical applications specialists can help assist with determining the best lock for the door system you are fabricating.

The applications team can be reached at: ApplicationSpecialists@truth.com

